


#### TOYOTA BETTER HYBRID HAPPY TRUST TOGETHER YOU


EVERY DAY WE LOOK AHEAD, MOVE FORWARD, EVOLVE. OUR PASSION IS ALWAYS TO DELIGHT – WITH A CAR THAT EXCEEDS EXPECTATIONS, THRILLS, EXCITES, REASSURES AND DELIVERS BETTER FOR TODAY'S WAY OF LIFE. TAKE US FOR GRANTED.

TOYOTA. ALWAYS A BETTER WAY









## STYLE THAT GIVES YOUA

#### There's a contagious spirit about Yaris.

Its bold colour range, energetic lines and stylish features don't just ensure a stress-free and comfortable driving experience, its natural flair can turn an ordinary trip into a journey packed with energy and vigour. And to celebrate 20 years of Yaris, the Y20 is available in a range of striking body colours – including an optional Decuma Grey bi-tone roof.



Model shown is Y20 with optional Bi-tone roof.



## **HAPPY**

Refinement, comfort, control – that's all the inside information you need to know about Yaris, but it's certainly not all you get. Striking features – such as a 3-spoke leather steering wheel and an integrated multimedia system – housed in a flowing, effortless interior mean you'll not only enjoy driving solo, you'll happily offer friends lifts home, too.



Model shown is Icon.



Yaris boasts ample luggage space to accommodate any modern life.



#### 1. Fold-down seats

Should you find yourself in a situation where you need to transport more awkwardly sized luggage, Yaris has the answer. Its back seats fold down effortlessly in seconds to accommodate bigger items where necessary.

#### 2. Boot space

Yaris feels incredibly agile and compact, yet has ample room inside for the driver and up to four passengers. The boot is no exception to this with plenty of space for your weekly shop or two medium suitcases.

## CONTROL IN THE YARIS

Modern drivers demand complete control of their world when behind the wheel, and as soon as you enter the Yaris there's no doubt that you're fully in charge. With the amount of technology and information at your fingertips – including a new 4.2" colour TFT multi-information screen, steering wheel controls and a Toyota Touch® 2 multimedia system – you are very much in control of what happens on your journey.



Model shown is Icon.



#### 1. Toyota Touch® 2

Toyota Touch® 2's screen delivers a deeper 3D effect for slick graphics and sharp resolution, while the menus now incorporate key vehicle information, a DAB radio function and the ability to sync up with your mobile phone more effortlessly than ever.

#### 2. Multi-information display

Yaris's TFT multiinformation display can be used to monitor every aspect of your journey, including speed, distance to empty, the car's average fuel consumption, the current fuel consumption and hybrid monitoring.

## **PACKSA**

Refreshing and energising, quiet and effortless, intelligent and reliable – there are a number of welcome combinations at play across Yaris Hybrid that not only conserve the car's energy, they help transform an ordinary drive into a memorable, dynamic journey. Our hybrid technology has helped millions of people across the globe fall in love with driving again and is now available across all Yaris grades.



Model shown is GR SPORT.



## UNDER PRESSURE

**Tight city streets, bustling pedestrians, fast-moving cyclists –** no matter what
obstacles the road throws at you, you can
always trust Yaris is ready.



#### **TRUST A YARIS**

Yaris comes with Toyota Safety Sense\* as standard. Four active technologies allow you to be confident even under the most intense driving pressures.

\* Please see pages 50 and 51 for specifications.

#### 1. Pre-Collision System

When the risk of a collision is detected, audio and visual warnings and brake assistance are activated. If the driver fails to respond in time, the brakes automatically engage.

**2. Lane Departure Alert** Detects lane markings in

the road ahead and alerts the driver with audible and visual warnings should the vehicle start to deviate from its lane without the turn indicator being applied.

3. Automatic High Beam


Detects the lights of oncoming vehicles and traffic ahead while monitoring the brightness

of streetlights, to allow automatic switching between high and low beam for safer nighttime driving.

#### 4. Road Sign Assist

Monitors road signs ahead and displays key information, such as the current speed limit, in clear view.

Model shown is GR SPORT with optional GR SPORT Visual Pack.



## **FIND YOUR**

Whether you want to experience the serenity of a Hybrid or explore the city in one of our renowned petrol models,

Toyota has the ideal engine to suit your needs.



#### **ENGINE CHOICES**

Select the engine and transform every journey.

Power

Fuel consumption (WLTP)\*

CO<sub>2</sub> emissions\*

Acceleration 0-62 mph

Available on

#### **ALL HYBRID GRADES**

1.5 Petrol Hybrid Automatic

**100 DIN hp** 

56.50-58.85 mpg

84-91 g/km

11.8 seconds

All hybrid grades

#### PETROL

1.0 Petrol5-Speed Manual

72 DIN hp

48.70 mpg

107 g/km

15.3 seconds

lcon

#### PETROL

1.5 Petrol6-Speed Manual

**111 DIN hp** 

45.56-47.08 mpg

116-118 g/km

11.0 seconds

Icon and Y20

#### PETROL

1.5 Petrol
6-Speed Automatic

**111 DIN hp** 

45.56-47.08 mpg

112-113 g/km

11.2 seconds

Icon and Y20

\* Combined cycle.

Model shown is Hybrid Excel.



### A WORLD OF INFORMATION AND ENTERTAINMENT AT YOUR FINGERTIPS




Welcome to your new

#### **TOYOTA TOUCH® 2**

The Toyota Touch® 2 multimedia system features an easy-to-use high resolution colour touchscreen. It lets you access and monitor a range of information related to your car. From viewing trip data and climate control settings to customising a number of functions, such as door locks and lighting, you'll find everything you need to make your journeys more comfortable. The system also helps to take the stress out of parking with a reversing camera display.

The Toyota Touch® 2's advanced audio system lets you appreciate your favourite music in rich quality and view album, artist and track information clearly, all via convenient Bluetooth® or USB connections. Additionally, your audio options can be accessed through the clear touchscreen, letting you select a wide choice of DAB+ stations, so you can appreciate the full, crystal-clear multimedia experience with ease.





### TOYOTA TOUCH® 2 WITH GO

Now with three years' free map care and connected services.

Toyota Touch® 2 with Go adds enhanced full-map navigation as well as class-leading connected services, delivered through its wide range of apps. Intuitive navigation provides clear visual display of signposts, junctions and lane guidance as well as speed limit and speed camera warning.

The new auto navigation function lets you programme up to four destinations, for each day of the week. So when you set off within a departure window, your chosen destination will be automatically activated and a route plotted. The system will also show you traffic information making your daily commutes less of a grind.

**Compatibility and synchronisation:** Device synchronisation and compatibility may depend on a number of factors including the device being used, software versions installed, inbox size and your mobile network. All features are developed to industry-wide standards. Toyota cannot guarantee that all devices will operate or be compatible with our vehicles.

§ Optional on Excel, Y20 and GR SPORT.



## DISCOVER A WORLD OF INNOVATIVE SERVICES

Breakthrough connected services are pre-installed in your system (Toyota Touch® 2 with Go) and are free for the first 3 years.

To activate and access these services, simply create a **My Toyota** account and register your device. You can commence the registration process directly from within your vehicle in a few simple steps.



#### Toyota Real-Time Traffic powered by TomTom

Works on real-time traffic flow, alerting you to slow-moving or queuing traffic, with the option to re-route your journey to avoid congestion and save time.





#### **TRAFFIC MONITOR**

Provides a clear visual display of any traffic incidents or congestion along your route, estimating any delay to your journey.



#### **DETOUR OPTION**

Offers specific information about traffic incidents along your route and suggests a detour option to save you time.



#### **DETOUR INFORMATION**

Gives you on-screen graphic information of a detour, along with the delay and additional mileage incurred compared with your current route, for informed journey planning.





#### **Online Applications**

Activate apps on your Toyota Touch® 2 with Go navigation system to keep you informed and entertained. Apps are available for everything from the weather, to fuel costs and available parking places, helping you to drive safely and more economically.







### **TOYOTA ONLINE**

By pairing/connecting your phone, you can enjoy many benefits, including innovative Toyota Real-Time traffic powered by TomTom and Google Street View<sup>TM</sup>.





#### **Online Local Search**

Point Of Interest database enhanced by an online search facility. Connects to the internet via your phone, allowing you to search easily for the nearest fuel station, restaurant, hospital or any type of place of interest.



Toyota Online services available on Toyota Touch® 2 with Go. Availability of Toyota Online services depends on compatibility with a Bluetooth® equipped mobile phone (with DUN or PAN Bluetooth® profile) with a data plan. It also requires a mobile network operator that permits tethering. Toyota Touch® 2 images are for illustration purposes only and may not be to UK specification.

### **GRADES**

#### **ICON GRADE**

With progressive design and a high-tech ambience, Icon has a thoroughly modern vibe.

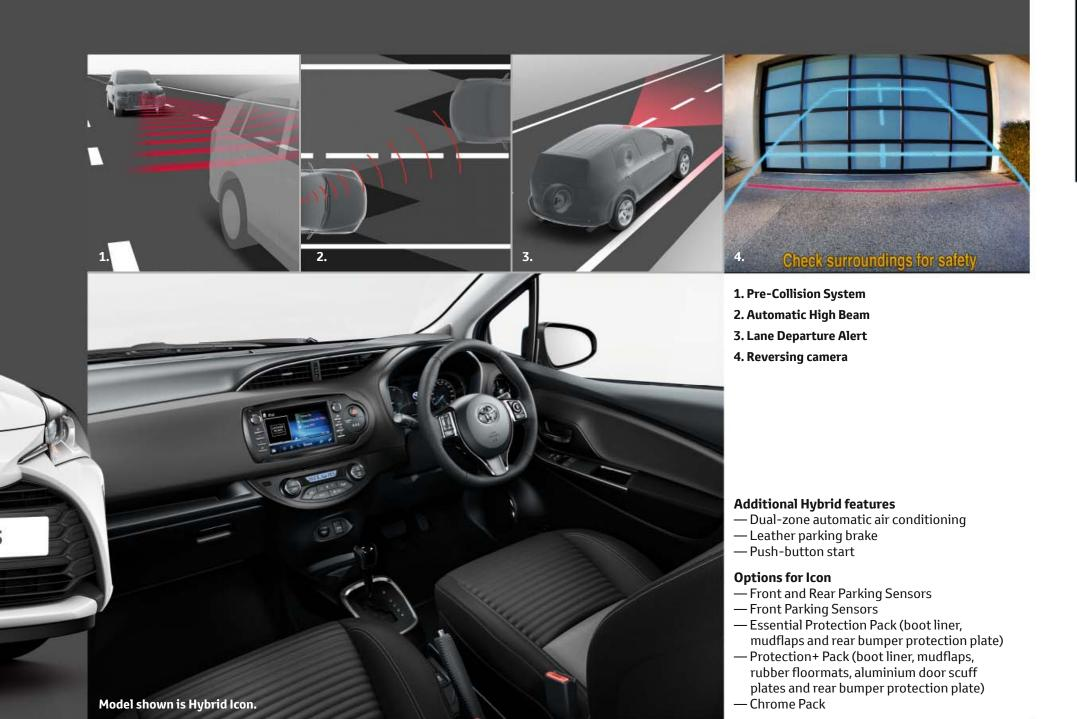
#### Main features

- 15" grey alloy wheels (8-double-spoke)
- Toyota Safety Sense inc Pre-Collision System, Lane Departure Alert, Automatic High Beam and Road Sign Assist
- DCM (Data Communication Module), providing access to MyT connected car features
- Heated and electrically adjustable door mirrors
- Front fog lights
- Adjustable Speed Limiter (ASL)\*
- Cruise Control§
- 3-spoke leather steering wheel
- Automatic wipers
- Multi-information display switches on steering wheel
- Reversing camera
- Manual air conditioning
- 4.2" coloured TFT multiinformation display
- Toyota Touch® 2 multimedia system with 7" display
- 6 speakers, CD player, DAB radio, USB connector and Bluetooth® connectivity
- Projector headlights



§ Not available on 1.0 Petrol 5-Speed Manual.





### **GRADES**

#### **Y20 GRADE**

Celebrate 20 years of Yaris with a stunning exterior and a thoroughly stylish interior.

#### Main features (additional to Icon)

- 16" grey machined-face alloy wheels (10-spoke)
- Interior and exterior Y20 badging
- Grey front grille and fog lights
- Grey door mouldings
- Privacy glass on rear windows
- Y20 seat trim
- Grey stitching on steering wheel and gear shift knob
- Chrome surround and insert on centre and side air vents
- Black floor mats with silver border

#### **Options for Y20**

- Decuma Grey Bi-tone roof
- Toyota Touch® 2 with Go navigation
- Essential Protection Pack (boot liner, mudflaps and rear bumper protection plate)
- Protection+ Pack (boot liner, mudflaps, rubber floormats, aluminium door scuff plates and rear bumper protection plate)



Model shown is Y20.





#### **EXCEL GRADE**

A precise blend of tones and materials, giving the right flavour of sophistication.

#### Main features (additional to Icon)


- 16" black machined-face alloy wheels (10-spoke)
- Chic fabric seat trim with partial leather/ Alcantara® bolsters
- Dual-zone automatic air conditioning
- Rear LED lights
- LED daytime running lights
- Rear power windows
- Automatic headlights
- Auto-dimming rear-view mirror
- Automatic folding door mirrors
- Smart entry
- Leather parking brake
- Chrome side sills

#### **Options for Excel**

- Front and Rear Parking Sensors
- Front Parking Sensors
- Toyota Touch® 2 with Go navigation
- Essential Protection Pack (boot liner, mudflaps and rear bumper protection plate)
- Protection+ Pack (boot liner, mudflaps, rubber floormats, aluminium door scuff plates and rear bumper protection plate)
- Leather seat trim with grey stitching



- **1. The LED front light guides** complete the contemporary design.
- 2. The LED rear light guides will be sure to get you noticed, with their smart and modern looks.



## **GRADES**

The Yaris GR SPORT has everything you need to get the pulse racing: sleek styling, incredible detailing and an irresistibly sporty look.

## GR SPORT

#### Main features

- 17" alloy wheels
- Suspension tuning
- Black Bi-tone roof
- Black honeycomb grille
- Black style headlights
- Black door moulding
- Black door mirrors
- Rear spoiler
- Privacy glass
- Satin interior accents
- $-\mathsf{GR}\,\mathsf{SPORT}\,\mathsf{logo}$
- GR SPORT steering wheel
- GR SPORT ultrasuede seat trim

#### **Options for GR SPORT**

— GR SPORT Visual Pack

Model shown is GR SPORT with optional GR SPORT Visual Pack.

GR SPORT grade is only available as Hybrid.



## YOUR

Punchy colourways reveal much about Yaris's character before you even get behind the wheel ...

## COLOUR



040 Pure White



**1F7 Tyrol Silver**§

**1G2 Platinum Bronze**§

1G3 Decuma Grey§



209 Eclipse Black§

3P0 Chilli Red

3T3 Tokyo Red\*



084 Glacier Pearl\*



1H5 Manhattan Grey§



8X2 Nebula Blue§

Pearlescent paint. § Metallic paint









## **TURNING**

Which of our wheels will be turning heads as well as your vehicle?

## HEADS







#### **OPTIONS**

Stylish optional alloy wheels that make your Yaris your own.\*



- 1. 15" grey alloy wheels (8-double-spoke)
  Standard on Icon
- 2. 16" black machined-face alloy wheels (5-double-spoke)
  Standard on Excel
- **3. 16" grey machined-face alloy wheels (5-double-spoke)**Standard on Y20
- **4. 17" black alloy wheels (5-double-spoke)**Standard on GR SPORT



- **5. 15" grey alloy wheels (5-double-spoke)** Optional on Icon grade only
- **6. 15" glossy black alloy wheels (5-double-spoke)**Optional on Icon grade only
- \* Optional wheels available at an additional cost.

# THE PERFECT

Modern life is all about the details, and all Yaris's seat trims complement their grades perfectly in every detail.







- **1. Spirit grey to black soft gradation fabric with grey stitching**Standard on Icon
- 2. Black fabric with black partial leather/ Alcantara® bolsters and grey stitching Standard on Excel
- 3. Black fabric with grey bolsters, grey stitching and embossed Y20 Standard on Y20
- **4. Black GR SPORT seats with light grey stitching and inserts**Standard on GR SPORT

#### **OPTIONAL LEATHER**

Add a touch of luxury to your Yaris with a black leather interior.



**5. Black leather\* with grey stitching** Optional on Excel

\* Front of backrest and cushion is 100% natural leather, other components are synthetic leather.

## OPTIONS\*AND PACKS

## FRONT AND REAR PARKING SENSORS

When space is tight, the guidance given by the Toyota parking aid system helps avoid accidental scrapes. Ultrasonic sensors in the rear bumper link to an in-car audible warning that automatically activates when reverse gear is engaged. The warning beeps become progressively more frequent the closer your vehicle gets to an obstacle. The system can also be switched off when you don't need it, such as when towing a trailer.

This option includes 4 front sensors and 2 rear sensors for all grades.



## ESSENTIAL PROTECTION PACK

The Essential Protection Pack helps keep your Yaris in showroom condition. The rear bumper protection plate helps prevent scrapes and scrathes when loading items into the boot. In addition, your Yaris will also be equipped with front and rear mudflaps, which are designed to protect you car from mud, spray and stone chips. The pack also comes with a boot liner, that helps protect your boot space against dirt and helps you to clean your boot more easily.

- 1. Rear bumper protection plate
- 2. Boot liner
- 3. Front and rear mudflaps



<sup>\*</sup> Options should be ordered in conjunction with the vehicle.



### **PROTECTION+ PACK**

The Protection+ Pack provides a more comprehensive protection of your Yaris against the worst weather conditions. It includes all components of the Essential Protection Pack, plus a set of rubber floormats and aluminium door scuff plates to protect your door sills.

- 1. Scuff plates
- 2. Rear bumper protection plate
- 3. Boot liner
- 4. Front and rear mudflaps
- 5. Rubber floormats



### YARIS GR SPORT VISUAL PACK

Yaris GR SPORT Visual Pack features red decals which are added to the front lip and the top line of the lower rear bumper to generate extra visual appeal.



### **CHROME STYLE PACK**

Whichever colour you choose for your Yaris, the Chrome Style Pack's carefully designed chrome garnishes will enhance the appeal even further.



- 1. Chrome exhaust pipe finisher
- 2. Chrome fog light surrounds
- 3. Chrome side sills

# **OTHER ACCESSORIES**

#### Make your Yaris stand out from the crowd

- 1. Hybrid aluminium scuff plates and Hybrid textile floormats
- 2. Coloured centre console\*
- 3. Coloured exterior styling elements\*



<sup>\*</sup> For colour availability and details, please contact your local Toyota centre.

# TOURING ACCESSORIES



# **OTHER ACCESSORIES**

1.









3. Storage can

4. European safety pack





# SAFETY

Caring for young passengers needs careful thought. Be assured, with Toyota child restraint seats you have individual options for each age group.

Nothing is left to chance with a Toyota child restraint seat. The fixings are secure, the fabrics are robust and the design offers both safety and comfort. Whether travelling near or far, you can be sure your most precious cargo will be well protected.





Name	Baby-Safe Plus	Baby-Safe Belted Base	Duo Plus	Kid
Suitable for	From birth up to 13 kg (up to 12/15 months)	Compatible with Baby-Safe Plus seat	From 9 to 18 kg (8 months to 4 years)	From 15 to 36 kg (4 to 12 years)
Installation	Baby-Safe belted base or seat belt	Seat belt	ISOFIX or seat belt	Seat belt
Weight (kg)	3.9	6.0	9.0	5.8
Dimensions H x L x D (cm)	57 x 44 x 65	62 x 37 x 86 (while extended)	60 x 46 x 49	67 x 51 x 46

### **SPECIFICATIONS**

ENVIDONMENTAL DEDECOMANCE	1.5 Petrol	1.0 Petrol	1.5 Petrol	1.5 Petrol
ENVIRONMENTAL PERFORMANCE	Hybrid Automatic	5-Speed Manual	6-Speed Manual	Automatic
Fuel consumption (WLTP)				
Combined (mpg)	56.50–58.85	48.70	45.56–47.08	45.56–47.08
Fuel grade – recommended	95 or more (octane)			
Fuel tank capacity (litres)	36	42	42	42
Carbon dioxide, CO <sub>2</sub> (NEDC equivalent)				
Combined driving (g/km)	84*/87§/89°/91**	107*	116*/1185	112*/1135
Exhaust emissions (regulation EC/715/2007 as amended by EC 2	016/646W)			
Euro class	EURO 6 DW	EURO 6 DW	EURO 6 DW	EURO 6 DW
Carbon Monoxide, CO (mg/km)	209.0	298.7	529.2	357.5
Hydrocarbons, THC (mg/km)	16.2	37.0	45.9	32.7
Hydrocarbons, NMHC (mg/km)	14.6	33.5	41.7	28.8
Nitrogen Oxides, NOx (mg/km)	4.7	29.5	11.4	12.9
Sound level drive by (dB(A))	73.0	70.0	69.4	69.8

Figures are provided for comparative purposes; only compare fuel consumption and CO<sub>2</sub> figures with other cars tested to the same technical procedures. These figures may not reflect real-life driving results. All models and grades are certified according to the World Harmonised Light Vehicle Test Procedure (WLTP), which replaces the New European Driving Cycle test procedure (NEDC). All CO<sub>2</sub> figures quoted are NEDC equivalent. All mpg figures quoted are WLTP figures.

ENGINE	1.5 Petrol Hybrid Automatic	1.0 Petrol 5-Speed Manual	1.5 Petrol 6-Speed Manual	1.5 Petrol Automatic
Engine code	1NZ-FXE	1KR-FE	2NR-FKE	2NR-FKE
Number of cylinders	4, in line	3, in line	4, in line	4, in line
Valve mechanism	VVT-i	VVT-i	VVT-iE	VVT-iE
Fuel injection system	EFI	Fuel injector	Fuel injector	Fuel injector
Displacement (cc)	1497	998	1496	1496
Bore x stroke (mm x mm)	75.0 x 84.7	71.0 x 84.0	72.50 x 90.57	72.50 x 90.57
Compression ratio	13.4:1	11.5:1	13.5:1	13.5:1

ENGINE	1.5 Petrol Hybrid Automatic	1.0 Petrol 5-Speed Manual	1.5 Petrol 6-Speed Manual	1.5 Petrol Automatic	
Maximum torque (Nm@rpm)	111/3600-4800	95/4300-6000	136/4400-6000	136/4400-6000	
Electric front motor: type	Permanent magnet synchronous motor				
Total hybrid system combined output (DIN hp)	100				
Total hybrid system combined output (kW)	74				
Electric front motor: maximum output (kW@rpm)	45				
Electric front motor: maximum torque (Nm@rpm)	169				
Hybrid vehicle battery: type	Nickel-metal hydride				
Hybrid vehicle battery: capacity Ah (hr)	6.5				
Maximum output (DIN hp)	100	72	111	111	
Maximum output (kW@rpm)	54/4800	51/6000	82/6000	82/6000	
TRANSMISSION	1.5 Petrol Hybrid Automatic	1.0 Petrol 5-Speed Manual	1.5 Petrol 6-Speed Manual	1.5 Petrol Automatic	
Transmission type	CVT	Manual	Manual	CVT	
Gear 1	-	3.545	3.538	_	
Gear 2	_	1.913	1.913	_	
Gear 3	-	1.310	1.392	_	
Gear 4	_	1.027	1.029	_	
Gear 5	_	0.850	0.818	_	
Gear 6	-	_	0.700	_	
PERFORMANCE	1.5 Petrol Hybrid Automatic	1.0 Petrol 5-Speed Manual	1.5 Petrol 6-Speed Manual	1.5 Petrol Automatic	
Maximum speed (mph)	102	96	108	108	
Acceleration 0–62 mph (secs)	11.8	15.3	11.0	11.2	
Drag coefficient	0.287	0.287	0.287	0.287	

\* Icon.

§ Y20.

♦ GR-SPORT.

\*\* Excel.

### **SPECIFICATIONS**

#### **SUSPENSION**

### Front MacPherson strut Rear Torsion beam

#### **BRAKES**

Front	Ventilated disc
Rear	Disc/drum*

LOAD CAPACITY	1.5 Petrol	1.0 Petrol	1.5 Petrol	1.5 Petrol
	Hybrid Automatic	5-Speed Manual	6-Speed Manual	Automatic
Number of seats	5	5	5	5
Luggage capacity – laden to tonneau cover (litres)	286	286	286	286
DIMENSIONS & WEIGHTS	1.5 Petrol	1.0 Petrol	1.5 Petrol	1.5 Petrol
	Hybrid Automatic	5-Speed Manual	6-Speed Manual	Automatic

DIMENSIONS & WEIGHTS	1.5 Petrol Hybrid Automatic	1.0 Petrol 5-Speed Manual	1.5 Petrol 6-Speed Manual	1.5 Petrol Automatic
Exterior length (mm)	3945	3945	3945	3945
Exterior width (mm)	1695	1695	1695	1695
Exterior height (mm)	1510	1510	1510	1510
Front tread (mm)	1460§/1485°	1485	1460§/1485°	1460§/1485°
Rear tread (mm)	1445§/1470°	1470	1445 <sup>§</sup> /1470°	1445§/1470°
Overhang front (mm)	810	810	810	810
Overhang rear (mm)	625	625	625	625
Wheelbase (mm)	2510	2510	2510	2510
Turning radius tyre (m)	4.8/5.5	4.8	4.8	4.8
Interior length (mm)	1915	1915	1915	1915
Interior width (mm)	1420	1420	1420	1420
Interior height (mm)	1250	1250	1250	1250
Gross vehicle weight – total (kg)	1565	1450	1545	1545
Kerb weight (kg)	1090-1155§/1100-1165°	975-1035\$/980-1040\$	1045-1115	1065-1125
Towing capacity with brakes (kg)	0	730	835	835
Towing capacity without brakes (kg)	0	520	550	550
Boot length (mm)	710	710	710	710

OFF ROAD	1.5 Petrol Hybrid Automatic	1.0 Petrol 5-Speed Manual	1.5 Petrol 6-Speed Manual	1.5 Petrol Automatic
Min. running ground clearance (mm)	135	135	130	130
Approach angle (°)	12.5	12.5	12.5	12.5

WHEELS	lcon	Excel	Y20	GR SPORT
15" grey alloy wheels (8-double-spoke)	•	_	_	_
16" black machined-face alloy wheels (5-double-spoke)	_	_	•	_
16" grey machined-face alloy wheels (10-spoke)	_	•	_	_
17" black alloy wheels	_	_	_	•
Temporary spare wheel	•	•	•	•


• = Standard  $\circ$  = Optional - = Not available

\* Conventional models. § 15" wheels.

° 16" wheels.

\*\* Depending on grade.







## **EQUIPMENT**

EXTERIOR STYLING	Icon	Excel	Y20	GR SPORT
Honeycomb lower front grille	-	_	_	•
LED front light guide	_	•	_	_
LED rear light guide	_	•	_	_
Rear spoiler	_	•	_	•
Black door mirrors	-	_	_	•
Body-coloured door handles	•	•	•	•
Body-coloured door mirrors	•	•	_	_
Privacy glass	-	•	•	•
EXTERIOR COMFORT	lcon	Excel	Y20	GR SPORT
Follow-me-home headlights	•	•	•	•
Auto headlights	_	•	_	_
Projector headlights	•	•	•	•
Automatic headlight cut-off	_	•	_	-
Headlight cut-off reminder	•	•	•	•
Auto wipers	•	•	•	•
Power-adjustable door mirrors	•	•	•	•
Heated door mirrors	•	•	•	•
Automatic folding door mirrors	_	•	_	_
Remote door lock	•	•	•	•
Smart Entry	_	•	_	-
INTERIOR STYLING	Icon	Excel	Y20	GR SPORT
3-spoke leather steering wheel	•	•	•	_
3-spoke leather GR SPORT steering wheel	-	-	-	•
Leather parking brake	•*	•	•*	•*
Leather <sup>§</sup> seat trim	_	0	_	_

<sup>● =</sup> Standard ○ = Optional

Optional – = Not available

<sup>°</sup> Not available on 1.5 Petrol Hybrid Automatic.

<sup>\*\*</sup> Not available on 1.0 Petrol 5-Speed Manual.

INTERIOR COMFORT	lcon	Excel	Y20	GR SPORT
Manual tilting and telescopic steering wheel	•	•	•	•
Push-button start	•*	•*	•*	•*
Analogue speedometer (mph)	•	•	•	•
Analogue tachometer	••	••	••	••
Cruise Control switch on steering wheel	•**	•	•	•
Audio switches on steering wheel	•	•	•	•
Multi-information display switches on steering wheel	•	•	•	•
Electric Power Steering (EPS)	•	•	•	•
Auto-dimming rear-view mirror	_	•	_	_
Reversing camera	•	•	•	•
Automatic air conditioning	•*	•	•*	•*
Manually height-adjustable driver seat	•	•	•	•
Manually height-adjustable front passenger seat	_	••	_	_
60:40 split-folding 2nd row rear seats	•	•	•	•
Front power windows	•	•	•	•
Rear power windows	_	•	_	•
Auto up & down function on driver window	•	•	•	•
Driver & front passenger personal lights	•	•	•	•
Rear window defogger	•	•	•	•
Bootlight	•	•	•	•
Illuminated entry system	•	•	•	•
Front 12V power outlet	•	•	•	•
Power door locks	•	•	•	•
Child safety door locks	•	•	•	•
Key reminder warning	•	•	•	•
4.2" coloured TFT multi-information display	•	•	•	•
Hybrid system indicator	•*	•*	•*	•*
Adjustable Speed Limiter (ASL) switch on steering wheel	••	••	• 0	••

# **EQUIPMENT**

STORAGE	lcon	Excel	Y20	GR SPORT
Front and rear cup holders	•	•	•	•
Parcel shelf	•	•	•	•

MULTIMEDIA	lcon	Excel	Y20	GR SPORT
Toyota Touch® 2 multimedia system with 7" display	•	•	•	•
Toyota Touch® 2 with Go navigation	_	0	0	0
DCM (Data Communication Module)	•	•	•	•
6 speakers	•	•	•	•
USB connector	•	•	•	•
Bluetooth® connectivity	•	•	•	•
Digital Audio Broadcasting (DAB)	•	•	•	•

SAFETY	lcon	Excel	Y20	GR SPORT
Pre-Collision System	•	•	•	•
Anti-lock Braking System (ABS) with Electronic Brake force Distribution (EBD)	•	•	•	•
Emergency Brake-light Signal (EBS)	•	•	•	•
LED rear brake lights	_	•	_	•
High-mounted stop light (LED type)	•	•	•	•
Projector halogen headlights	•	•	•	•
Automatic High Beam	•	•	•	•
Rear combination lights (bulb type)	•	_	•	•
Rear combination lights (LED type)	_	•	_	_
Front fog lights	•	•	•	•
Daytime running lights (bulb type)	•	_	•	_
Daytime running lights (LED type)	_	•	_	•
Turning signal integrated in door mirrors	•	•	•	•

SAFETY	lcon	Excel	Y20	GR SPORT
Cruise Control	•*	•	•	•
Road Sign Assist	•	•	•	•
Lane Departure Alert	•	•	•	•
Vehicle Stability Control (VSC)	•	•	•	•
Traction Control (TRC)	•	•	•	•
Hill-start Assist Control (HAC)	•	•	•	•
Tyre Pressure Warning System (TPWS)	•	•	•	•
Immobiliser	•	•	•	•
Front and rear seat belt reminder	•	•	•	•
Pre-tensioners and force limiters	•	•	•	•
Supplemental Restraint System (SRS) airbags – 7 airbags	•	•	•	•
Front passenger airbag on/off switch	•	•	•	•
ISOFIX seat fixing	•	•	•	•
Driver & front passenger Whiplash Injury Lessening (WIL) seats	•	•	•	•
Adjustable rear headrests	•	•	•	•

PACKS & OPTIONS	lcon	Excel	Y20	GR SPORT
Essential Protection Pack	0	0	0	-
Protection+ Pack	0	0	0	_
Toyota Touch® 2 with Go navigation	0	0	0	_
Decuma Grey Bi-Tone roof	-	_	0	_
Leather seat	_	0	_	_
GR SPORT Visual Pack	-	_	_	0
Chrome Pack	0	_	_	_
Front and Rear Parking Sensors	0	0	_	_
Front Parking Sensors only	0	0	_	-

 <sup>■ =</sup> Standard
 ○ = Optional
 - = Not available on 1.0 Petrol 5-Speed Manual. – = Not available

### **OWNING YOUR YARIS**

#### Servicing your Toyota

Toyota Fixed Price Servicing means you will be sure to know the cost of your service up front. Expertly trained technicians using only genuine Toyota parts will carry out your service at one of over 200 Authorised Toyota Service Centres. The technicians will advise you on the correct service for your car based on the car's age, mileage and service history.

For more information visit toyota.co.uk/owners/ service-mot-maintenance

#### **Service Plans**

Inflation-proof pricing with a monthly or one-off payment plan means one less thing to worry about. With Toyota Service Plans the price you're quoted is guaranteed for the duration of your plan. The service, parts and labour are all paid for either in monthly instalments or as a one-off payment at the beginning of your plan.

For more information visit toyota.co.uk/owners/ service-mot-maintenance

#### **Toyota Fixed Price Repairs using Genuine Parts**

We offer fixed prices on a number of repair items for your Toyota giving you peace of mind when it comes to managing costs. Also don't forget we only use genuine Toyota parts, all of which come with at least 12 months' warranty (some even offer unlimited mileage warranties); and your car will always be dealt with by a trained Toyota technician.

For more information visit toyota.co.uk/owners/ service-mot-maintenance

#### MyT

Whether you're a long-term owner or have recently taken delivery of a new Toyota, there are lots of reasons to join MyT. Packed with time-saving and convenient features, MyT ensures everything you need to manage your vehicle ownership is in one place. You'll also gain access to My Rewards where you can enjoy great offers and discounts from big brands on everything from family days out to pampering as well as everyday deals.

For more information visit toyota.co.uk/mytoyota or download the **MyT** Europe app now available on iTunes and Android.





#### **Toyota Accessories**

Toyota accessories are designed and manufactured with the same care, quality and attention to detail as Toyota vehicles. Tailor-made for your Toyota, they fit perfectly and add a personal touch of style, comfort and practicality. Also, because they've been tested under the most severe conditions, you can have complete confidence in their reliability and durability. To add to the reassurance, every genuine Toyota accessory has a 5-year warranty when purchased together with the vehicle.

For more information visit toyota.co.uk/owners/parts-accessories

#### **Toyota Roadside**

When you buy a Toyota you will automatically receive 12 months' AA Roadside Assistance in the UK and Europe, free of charge. After the first year the cost of Toyota Roadside Assistance is £7 per month if paid by monthly Direct Debit, £72 per annum if paid by annual Direct Debit, and £76 per annum when paid by all other payment methods.\*

For full terms and conditions please visit toyota.co.uk/owners/roadside-assistance

#### 5-Year Toyota Warranty

Every new Toyota comes with a 5-year/100,000-mile (whichever comes first) manufacturer's warranty, covering you against the unlikely event of a manufacturing defect causing a mechanical fault.

For full details, please ask your official Toyota Centre or visit toyota.co.uk/owners/warranty/toyota-warranty

#### **Corrosion Cover**

The 12-year unlimited mileage cover protects against rust perforation affecting sheet metal body panels as a result of a manufacturing fault. This warranty can also be transferred to any future owner throughout the 12-year period.

#### **Rust and Paint Cover**

The 3-year unlimited mileage cover protects against defects and surface rust as a result of a manufacturing fault.

<sup>\*</sup> Prices correct at time of going to print.

#### **Toyota Business Centre**

Our Toyota Business Centre network promise you sameday access to a business manager or dedicated sales executive. With business offers and interactive wholelife cost modelling tools which consider emissions, fuel economy, servicing, insurance and residual value data, our advisers can accurately compare tax costs against any competitor. Whenever servicing is due, we can offer fixed-price servicing, free local vehicle collection and delivery (with wash and vac).

Special offers, fixed-price fleet servicing, specialist fleet insurance, business daily hire, Toyota Fleet Financial Services, extended test drives and a dedicated Business Centre Network are just some of the services business customers can expect from Toyota.

For more information visit toyota.co.uk/business-customers

#### **Toyota Extended Warranty**

You have the choice of either the low-user option that restricts you to 15,000 miles per year or 12 months whichever comes first or the 12-month unlimited mileage cover. You also have a choice between 12 and 24 months' cover (subject to vehicle eligibility). The 24-month option will show a saving over two 12-month Toyota Extended Warranty policies and is available with the low-user option at 30,000 miles or 24 months whichever comes first.

The Toyota Extended Warranty can be renewed until the vehicle is 12 years old with less than 100,000 miles at point of sale, and if a part covered by the Toyota Extended Warranty suffers electrical or mechanical failure at any time during the term, Toyota is committed to fixing it. You don't pay for replacement parts or labour.

For more information visit toyota.co.uk/owners/warranty/extended-warranty

#### **Toyota Motor Insurance**

Toyota Motor Insurance is available for Toyota owners at competitive premiums. To obtain details of the benefits included and to arrange a quotation, please contact your local Toyota Centre or call 0800 350 500.

#### Flexible Finance from Toyota Financial Services

All our plans offer easy budgeting and peace of mind and **AccessToyota** brings these benefits together in one flexible package.

Toyota Financial Services, Great Burgh, Burgh Heath, Epsom, Surrey, KT18 5UZ.

Finance subject to status to over 18s only. Indemnities may be required. Terms and conditions apply.

TFS is authorised and regulated by the Financial Conduct Authority.



# INSPIRED BY TOYOTA GAZOO RACING

Racing is the ultimate training ground. From freezing mountain roads to blazing-hot desert trails, the TOYOTA GAZOO Racing team adapts to harsh environments where unexpected events demand split-second decisions. It challenges us, inspires us and teaches us how to build ever-better cars. Cars like the spectacular Yaris GR SPORT.











### FEEL THE YARIS ENERGY.

www.toyota.co.uk/yaris

While every effort is made to reproduce accurate information, we reserve the right to change specifications, equipment and availability without prior notice. This brochure cannot be regarded as infallible (some of the vehicles shown may not be to exact UK specification), and as such does not constitute an offer for sale of any particular vehicle or specification. For the latest specification and availability, we ask that you contact your local Toyota Centre. Vehicle body colours may differ slightly from the printed images in this brochure.

Figures are provided for comparability purposes; only compare fuel consumption and CO<sub>2</sub> figures with other cars tested to the same technical procedures. These figures may not reflect real-life driving results. Fuel consumption and CO<sub>2</sub> produced varies significantly depending on a number of factors, including the accessories fitted (post-registration), driving style, conditions, speed and vehicle load. All models and grades are certified according to the World Harmonised Light Vehicle Test Procedure (WLTP), which replaces the New European Driving Cycle test procedure (NEDC). All CO<sub>2</sub> figures quoted are NEDC equivalent. This means the CO<sub>2</sub> figures are based on the new WLTP test procedure but calculated (using a standard European calculation method) to allow comparison with the NEDC test procedure and will be used to calculate vehicle tax on first registration. All mpg figures quoted are full WLTP figures. More information can be found by visiting: www.vehicle-certification-agency.gov.uk/fcb/wltp.asp.

The use of the term 'Toyota Accessories' should not be taken to imply that the products on the accessory pages are actually manufactured by the Toyota Motor Corporation or Toyota (GB) PLC. Toyota (GB) PLC is continually updating and changing specifications of accessories and reserves the right to do so at any time without prior notice.

© 2019 by Toyota Motor Europe NV/SA ('TME'). No part of this publication may in any way be reproduced without the prior written approval of Toyota (GB) PLC.



Toyota UK



GBNGV-1119B-YH November 2019